

ITEM NO:9622LG-3CLA

(1/2)Click Clack Sofa Arms

9622LG-3CLB

(2/2)Click Clack Sofa Armless sofa base and pull-out bed



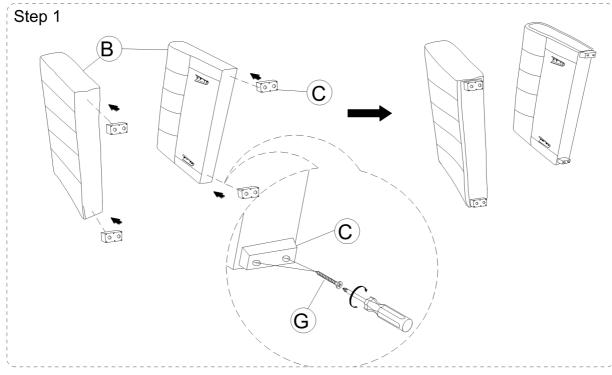
Legs and hardware are stored in the box, please take out for assembly.

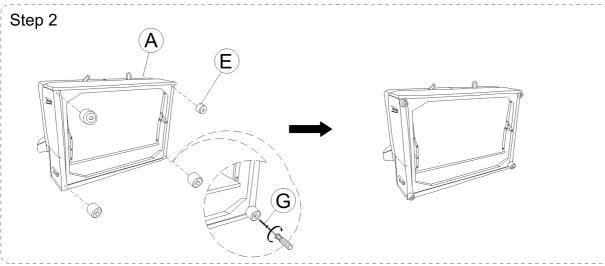
NOTE: Do not use power tools for assembly. Power tools increase the risk of over tightening which lead to splitting or cracking the wood.

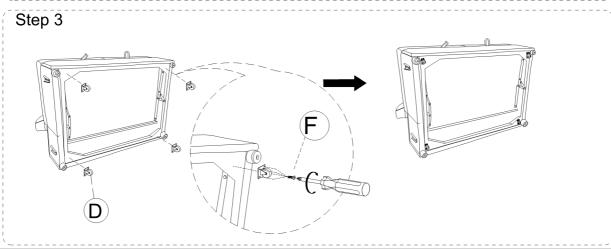
#### SOFA COMPONENT LIST

NO	DRAWING	QTY	DESCTIPTION
Α		1PC	SOFA BASE
В		2PCS	ARMREST
С		4PCS	PLASTIC LEG
D		4PCS	WHEEL
Е		4PCS	ROUND PLASTIC LEG
F		16PCS	SCREW #4*25MM
G	And the state of t	12PCS	SCREW #4*45MM

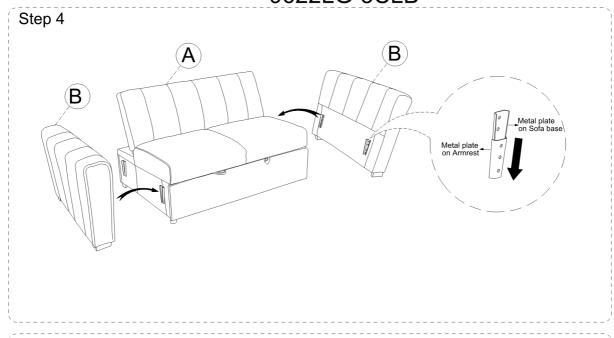
ITEM NO:9622LG-3CLA 9622LG-3CLB




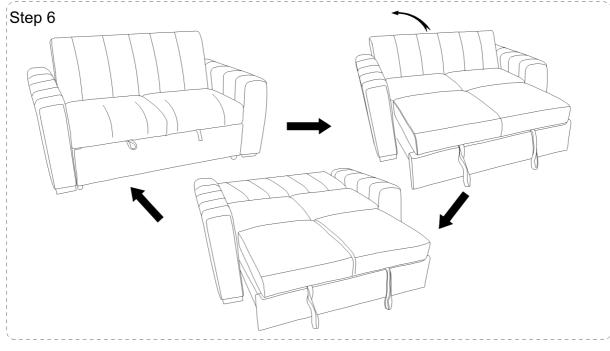




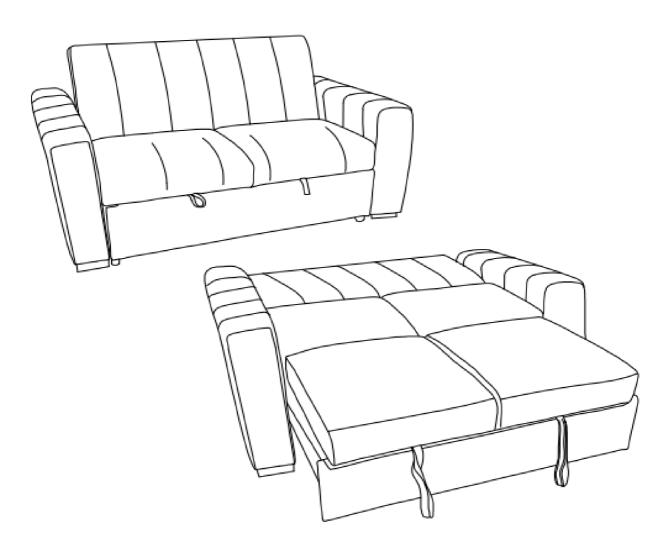
ITEM NO:9622LG-3CLA 9622LG-3CLB







ITEM NO:9622LG-3CLA 9622LG-3CLB



#### **CARE INSTRUCTIONS FOR TEXTURED UPHOLSTERY FURNITURE:**

In order to maintain the original appearance of your textured furniture, please follow below care procedures:

- Avoid exposing furniture directly to sunlight or heating and air conditioning outlets. Sunlight and / or exposure to heating and air conditioning outlets will fade/damage textured Do not place your upholstered furniture too close to windows, radiators, or vents, and be sure to use window treatments to block the sun's rays.
- Vacuum or wipe with a soft cloth regularly to remove dust.
- Hardware may loosen over time. Periodically check to make sure all connection are tight, Re-tighten if necessary.

For items use on wooden floor, hard surfaces or carpets, it is recommended to Install protective pads under all legs and supports to avoid/prevent from damages/scratches and discoloration.